

Intended use

Safety mats are employed to protect hazardous areas at machines and other equipment.

All Safety Mats of series HSM® meet the requirements for safety components according to the Machinery Directive 2006/42/EC.

Please note: The Safety Mat type HSM® is suitable for use in dry environment. When using cooling agents, oils, acids etc. please contact manufacturer for more information.

Function

Except for dimensions and shapes, the Safety Mats generally have an identical design. They contain the following components:

- Haake Safety Mat® HSM® (opening N/C contacts)
- Polyurethane sheath with contact mat and slip-resistant structure
- Aluminium ramp trim to fit sensor amd avoid chance of tripping
- Double-insulated connection cables to the machine control system

Upon actuation of the Safety Mat (sensor), the current flow is interrupted, based on the special geometry of the wedge elements inside. This interruption represents the OFF condition of the output signal switching device and thus transfers the safety output signal to the machine control system.

The Safety Mat meets the requirements for automatic reset, since after removing the operating force, it will return by itself into the ON condition.

If it is required to work with a manual reset, this has to be implemented according to DIN EN ISO13856-1 by the machine control system.

Due to the positive break of the supply, (current circuit is broken), a separate safety control unit is not required. Safety Mat and control system together have to achieve the Performance Level that has been determined in the risk assessment.

Technical Data

Operating temperature: +5 ... +50 °C

Enclosure sealing: IP54 (standard)

Response time: 39 ms

Nominal voltage: <50 V AC, 75 V DC

(with safe separation from the supply system) A voltage source for SELV or PELV systems according to DIN VDE 0100-410 shall be used.

Nominal current: max. 0.5 A, AC/DC

The power supply shall be protected externally. (Fuse 0.5 A nominal

value)!

Control category: 3 (to DIN EN ISO 13849-1)

Performance Level: Possible up to d

Connection cable: double-insulated, highly

flexible single-core cables

Connection cable length: max. 50 m

Sensor: Embedded in polyurethane

Inactive border zone: all around 30 mm,

cable entry side 40 mm

Drivability: Not suitable for starting,

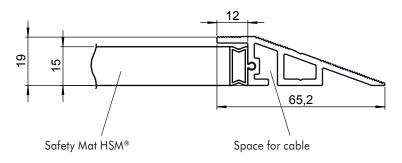
braking, turning of wheeled

vehicles

Minimum dimensions, referred to individual sensor: Length 50 mm, width 60 mm (active zone)

Maximum dimensions, referred to individual sensor: Length 2,000 mm, width 1,000 mm (active zone)



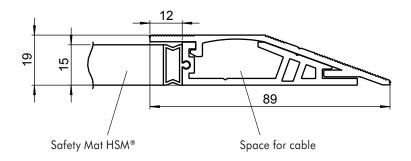


Aluminium ramp trim (R 1)

Width: 65 mm, effective increase in

width 60 mm

Material: Aluminium

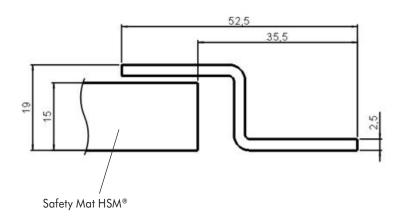


Aluminium ramp trim (R 2)

Width: 89 mm, effective increase in

width 84 mm

Material: Aluminium



Aluminium Z trim (Z)

Width: 52,5 mm, effective increase

in width 35,5 mm

Material: Aluminium



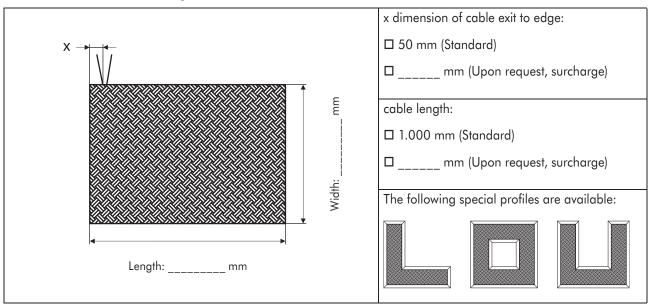
Inquiry

First and last name:	E-Mail:	
Company:		
Street and no.:		
Postal code/ZIP and city:	Country:	
Phone no.:	Fax no.:	

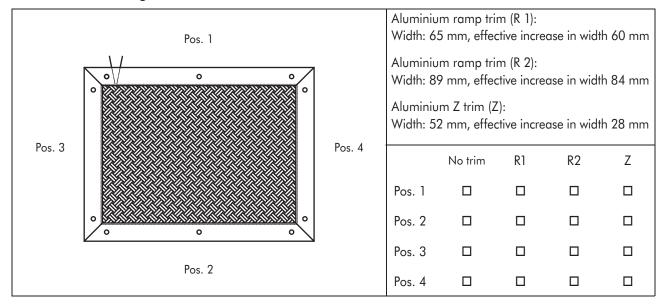
Quantity and application

Quantity:	Field of application:
	Ambient conditions (e.g. oils, lyes, acids):

Dimension of surface and position of cable exit



Choice for mounting



If not stated otherwise, fixing holes are dimensioned by us and their number is determined corresponding to the dimensions. Fixing material (screws, dowels, plugs) is supplied with the mat.



F: +49 2564 396590